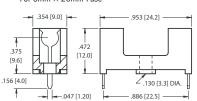
# 5mm FUSE HOLDERS

### **SLIM LINE & OPTIONAL COVER**

For 5mm × 20mm Fuse



- Optional cover with window protects and insulates fuse
- Flame Retardant

CAT. NO. 4628 - Holder

CAT. NO. 4628C - Cover only (with window)

# Mounting Detail .886 [22.5] .052 [1.30] DIA. (2) PLS

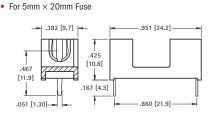
### **SPECIFICATIONS**

Base & Cover: Nylon, UL Rated 94V-0 Clips: Brass, Tin Plate Rated: 5 Amps @ 250V AC

### LOW PROFILE & OPTIONAL COVER

PC SNAP-IN FUSE HOLDER • For 5mm × 20mm Fuse

.070 [1.80]



- · Low profile, space saving design
- Optional cover protects and insulates fuse
- Flame Retardant

CAT. NO. 4527 - Holder

CAT. NO. 4527C - Cover only



**SPECIFICATIONS** 

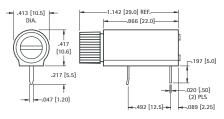
Base & Cover: Nylon, UL Rated 94V-0

Clips: Brass, Tin Plate Rated: 5 Amps @ 250V AC

### **FULLY INSULATED**

For 5mm × 20mm Fuse





Shock resistant

CAT. NO. 4525

5mm & 3AG FUSE HOLDERS

- · Ideal for board edge designs
- Fuse can be accessed from board edge
- · Fuse is completely enclosed, protecting fuse from shorting and breaking
- End cap and body supplied unassembled

Mounting Detail



### **SPECIFICATIONS**

Base: PBT

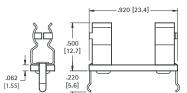
Contacts: Brass, Tin Plate Rated: 10 Amps @ 250V AC

# Snap-in design for wave soldering

Flame Retardant

CAT. NO. 3527 - Holder

· Optional cover protects and insulates fuse - Cat. No. 3527C





.900 [22.9]



**SPECIFICATIONS** 

Base: .062 (1.57) G-10, UL Rated 94V-0

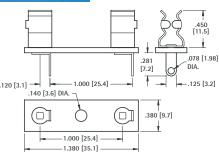
Clips: Brass, Tin Plate Rated: 6.3 Amps @ 250V AC

# **3AG FUSE HOLDERS**

• For 3AG Fuses .250 × 1.250 (6.35 × 31.8) • Provides greater mechanical strength than individual clips • Flame Retardant • One piece construction assures proper fuse clip orientation which also increases production efficiency • Rated: 15 Amps @ 500V AC

### TERMINATION LUGS CAN BE USED WITH WIRES OR PC MOUNT





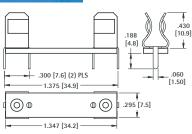
### **SPECIFICATIONS**

Base: .062 (1.57) GPO-3, UL Rated 94V-0 Clips: Brass, Tin Plate



### PRESS-FIT, IDEAL FOR WAVE SOLDERING





### SPECIFICATIONS

Base: .062 (1.57) GPO-3, UL Rated 94V-0 Clips: Brass. Tin Plate

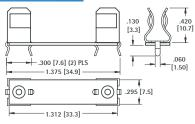
Mounting Detail .300 [7.6] (2) PLS .067 [1.70] DIA. (4) PLS

## CAT. NO. 4245

Optional cover available - Cat. No. 4245C

### **SNAP-IN DESIGN ASSURES** STABILITY DURING WAVE SOLDERING






### **SPECIFICATIONS** Base: .032 (1.57) G-10,

UL Rated 94V-0

Clips: Brass, Tin Plate



### CAT. NO. 4250

Optional cover available - Cat. No. 4245C

CAT. NO. 3526 Optional cover available - Cat. No. 4245C